

# The effect of low and high dose empagliflozin on HbA1c and lipid profile in type 2 diabetes mellitus: A real-world data

#### Serhat Ozcelik,<sup>1</sup> O Mehmet Celik,<sup>2</sup> Aski Vural,<sup>3</sup> Bunyamin Aydin<sup>4</sup>

<sup>1</sup>Department of Endocrinology and Metabolism, Kartal Dr. Lutfi Kirdar Training and Research Hospital, Istanbul, Turkey <sup>2</sup>Division of Endocrinology and Metabolism, Department of Internal Medicine, Antalya Kepez State Hospital, Antalya, Turkey <sup>3</sup>Department of Internal Medicine, Adiyaman Training and Research Hospital, Adiyaman, Turkey <sup>4</sup>Department of Endocrinology and Metabolism, Adiyaman Training and Research Hospital, Adiyaman, Turkey

## ABSTRACT

**OBJECTIVE:** This study aims to evaluate the efficacy and safety of the addition of 10 or 25 mg of empagliflozin to patients with type 2 diabetes mellitus using a maximum tolerable dose of metformin and gliclazide.

**METHODS:** A total of 60 patients who had been receiving a maximum tolerable dose of metformin plus gliclazide. was divided into two groups in this study. In the first group (Group 1, n=32), 10 mg empagliflozin was added to the current treatment once a day, and in the second group (Group 2, n=28) 25 mg empagliflozin was added to the same treatment once a day. Biochemical results, weight and blood pressure changes of the patients in both groups were evaluated before and after 12 weeks of empagliflozin addition. Patients who developed urinary tract and genital infections after treatment were recorded.

**RESULTS:** There was a statistically significant decrease in HbA1c in both groups after empagliflozin treatment (Group 1, p<0.001 and Group2, p=0.001). When the lipid profile was evaluated, no significant difference was found between basal and post-treatment parameters (p>0.05). Patients in Group 1 and Group 2 lost  $2.6\pm1.2$  and  $3.8\pm2.0$  kg of body weight, respectively (p<0.0001 for each). There were also significant reductions in systolic and diastolic blood pressure for groups 1 and 2 (p<0.0001 for each). Although there was a numerical increase in the urinary tract and genital infections in both groups after empagliflozin treatment, there was no statistically significant difference compared to the pre-treatment period (p>0.05).

**CONCLUSION:** Two doses of empagliflozin added to the present treatments showed a dose-independent improvement in glycemic control and a neutral effect on lipid metabolism.

Keywords: Empagliflozin; HbA1c; SGLT2.

**Cite this article as:** Ozcelik S, Celik M, Vural A, Aydin B. The effect of low and high dose empagliflozin on HbA1c and lipid profile in type 2 diabetes mellitus: A real-world data. North Clin Istanb 2020;7(2):167–173.

Metformin is the classical first-line treatment to provide glycemic control in patients with type 2 diabetes mellitus (T2DM). However, metformin alone may usually not sustain glycemic control for a long time [1], and additional treatments are needed in most patients [2]. Although they seem to be effective at first, sulfonylureas and oral hypoglycemic agents are difficult to tolerate due to the side effects [3]. Therefore, patients with T2DM need effective and well-tolerated new antidiabetic agents that can be used in combination with available treatments to improve glycemic control, especially without an additional risk of hypoglycemia and weight gain.



Sodium-glucose cotransporter 2 inhibitors (SGLT2-I) are a new class of drugs for the treatment of diabetes. SGLT2-I reduces hyperglycemia rates in patients with T2DM by diminishing renal glucose reabsorption and thus increasing urinary glucose excretion [4]. SGLT2-I can be used in combination with metformin, sulfonylurea (SU), dipeptidyl peptidase 4 inhibitors (DPP-4), thiazolidinediones (pioglitazone) or other antidiabetic agents, including insulin [5-7]. Since they act independently of insulin, the treatment can be used in appropriate patients at any stage of diabetes. The American Diabetes Association (ADA) and the European Association of Diabetes Research (EASD) T2DM guidelines also recommend SGLT2-I as one of the second-line treatment options [8]. Empagliflozin is a selective, potent sodium-glucose cotransporter -2 inhibitor used in the treatment of T2DM and has a >2500-fold affinity for SGLT-2 over SGLT-1 [9].

We, in this dose-comparison study, aimed to evaluate the efficacy and safety of two doses of empagliflozin (10 and 25 mg) when added to ongoing oral antidiabetic (metformin plus gliclazide) agents in patients with insufficient glycaemic control.

# MATERIALS AND METHODS

# Patient population

The ethics committee of Kartal Dr. Lutfi Kirdar Training and Research Hospital (date: 27.03.2019, number: 2019/514/150/24) approved the study protocol and the trial was directed in accordance with the Declaration of Helsinki.

In this study conducted between January 2018 and December 2018, medical records of 60 patients aged  $\geq$ 18 years old with T2DM receiving gliclazide (60 mg/day) and metformin (2000 mg/day) and all of whom were added empagliflozin to their current treatment, were retrospectively evaluated. Study population were not on any kind of antihyperlipidemic treatment and during the 12week period of the study, no dose or drug changes were made in their present antihypertensive drugs.

# **Exclusion Criteria**

- 1. Patients with the acute coronary syndrome, cerebrovascular event, pregnancy, heart failure, chronic liver disease, renal function test abnormality, pregnancy and cancer,
- 2. Patients on treatments which may impair glucose metabolism, such as glucagon-like receptor agonist, an-

tiobesity drugs and systemic or local steroid therapy,

3. Patients with known or suspected alcohol addiction and using narcotics or illegal drugs were excluded from this study.

Of the included 60 patients, 32 patients were treated with 10 mg/day of empagliflozin (group-1) and 28 subjects were administered 25 mg/day empagliflozin (group-2) in addition to metformin plus gliclazide. Patients in both groups continued their strict diet regimen and exercise programs. Fasting plasma glucose (FBG), urea, creatinine, HbA1c, total cholesterol, low-density lipoprotein cholesterol (LDL-cholesterol), high-density lipoprotein cholesterol (HDL-cholesterol), and triglyceride levels, estimated glomerular filtration rate (eGFR) (according to the Modification of Diet in Renal Disease), body weight, systolic (SBP) and diastolic blood pressure (DBP) measurements were recorded before and 12 weeks after empagliflozin treatment. Initial HbA1c level of  $\geq$ 7% and  $\leq 12\%$  was allowed. Change in HbA1c and lipid profile from onset to 12<sup>th</sup> week, in and between empagliflozin treatment groups, was analyzed. This study also noted the frequency of urogenital tract infections during the course of empagliflozin treatment to detect safety issues.

#### **Statistical Analysis**

The characteristics of patients were evaluated with descriptive analysis. Descriptive analyses were presented using mean ( $\pm$ SD) or n (%), where appropriate. The categorical data of Group 1 and Group 2 were analyzed by Wilcoxon signed ranks test. Side effects, such as the presence of urinary system and genital infections, were evaluated with the use of McNemar test for Group 1 and Group 2. Between group comparisons were done using Mann-Whitney U test. The SPSS 23.0 version was used to perform the entire statistical analyses (IBM Corp., Armonk, NY, USA). A p-value under 0.05 was accepted as statistically significant.

## RESULTS

## **Baseline data**

Sixty patients with T2DM (32 female, 28 male) were included in this study. In Group 1, 13 patients were male and 19 were female, the mean age was  $53.16\pm8.8$  years and duration of diabetes was  $15.4\pm7.1$  years. In Group 2, 15 patients were male and 13 were female and the mean age was  $52.5\pm7.5$  years, the duration of diabetes was  $14.6\pm6.8$  years.

Characteristic	Baseline treatment	Group 1	р
Mean age, years (SD)	53.16±		
Sex, male/female, (%)	13 (40.6%)/19	9 (59.4%)	
Duration of diabetes, years (SD)		15.4±7.1	
HbA <sub>1c</sub> , %	10.3±2.5	8.7±1.9	0.000
FPG, mg/dl (SD)	206.5±91.3	167.5±58.5	0.013
Creatinin, mg/dl (SD)	0.75±0.14	0.73±0.14	0.428
eGFR, mL/minper 1.73 m <sup>2</sup> (SD)	104.2±24.8	101.8±23.7	0.433
Total cholesterol, mg/dL (SD)	223.0±54.3	199.8±51.6	0.082
LDL-cholesterol, mg/dL (SD)	126.0±46.1	118.3±32.9	0.311
HDL-cholesterol, mg/dL (SD)	40.5±11.2	41.0±9.2	0.254
Triglyceride, mg/dL (SD)	295.0±206.4	236.8±125.5	0.150
Weight, kg (SD)	81.6±9.8	79.0±9.7	0.000
SBP, mmHg (SD)	136.2±8.2	129.3±4.9	0.000

 TABLE 1. Clinical and demographic data in patients receiving empagliflozin therapy in Group 1

Baseline treatment: Metformin (2000 mg/day) plus glyclazide (60 mg/day); SD: Standard deviation; FPG: Fasting plasma glucose; eGFR: Estimated glomerular filtration rate [using the Modification of Diet in Renal Disease (MDRD) equation]; SBP: Systolic blood pressure; DBP: Diastolic blood pressure.

85.5±7.5

1/32 (%3.1)

1/32 (%3.1)

# Efficacy

# a. Glycaemic Control

DBP, mmHg (SD)

Genital infection (%)

Urinary tract infection (%)

In the first group, pre-empagliflozin treatment mean HbA1c was  $10.3\pm2.5\%$ , whereas in the second group, it was  $9.6\pm1.7\%$ . Both empagliflozin dose groups demonstrated statistically significant decreases in HbA1c from baseline to  $12^{th}$  week. The mean HbA1c decrease was  $1.54\pm2.14\%$  and  $1.18\pm1.5\%$  after treatment in the first and second group, respectively (p<0.001 and p=0.001, respectively) (Tables 1, 2). There was no statistically significant difference in HbA1c decreases among patients who used 10 and 25 mg of empagliflozin (p=0.935) (Table 3). The decrement in FPG at  $12^{th}$  week was significantly different from baseline treatments (Tables 1, 2). However, there was not a statistically significant difference in FPG among patients who used 10 and 25 mg of empagliflozin (p=0.739) (Table 3) (Fig. 1).

# b. Serum Lipids

Despite numerical differences from baseline in mean plasma lipid levels, serum levels of total, LDL-cholesterol, HDL-cholesterol and triglyceride did not show any significant changes for both groups after 12-weeks of empagliflozin treatment (p>0.05) (Tables 1, 2). There was no statistically significant difference relevant to the change in lipid parameters between patients who used 10 and 25 mg of empaglifosin, as well (p>0.05) (Table 3).

80.9±6.1

2/32 (6.2)

3/32 (9.3)

### c. Blood Pressure

We observed statistically significant difference in systolic and diastolic blood pressure measurements between the beginning and 12<sup>th</sup> week of the empagliflozin treatment (p<0.05) (Tables 1, 2). When both empagliflozin groups were compared, there was a propensity of dose-dependent decline in blood pressure (p<0.05). The decrease in blood pressure in the 25 mg group of empagliflozin was  $-9.6\pm7.5$  mmHg (systolic) and  $-6.7\pm4.6$  mmHg (diastolic), while the decrease in the group-1 was  $-6.8\pm5.1$ mmHg (systolic) and  $-4.6\pm4.0$  mmHg (diastolic) (for SBP p=0.032 and for DBP p<0.005) (Table 3, Fig. 2, 3).

# d. Body Weight

In the twelfth week, we noted a loss in body weight from baseline, with both low and high dose empagliflozin groups (p<0.001, for each) (Tables 1, 2).

The body weight losses of Group 1 and Group 2 were  $-2.6\pm1.2$  and  $-3.8\pm2.0$ , respectively. When Group 1 and Group 2 were compared according to the amount of weight losses, there was a significant difference in support of the group using 25 mg of empagliflozin (p=0.021) (Fig. 4).

0.000

0.985

0.625

Compared parameters	Baseline treatment	Group 2	р			
Mean age, years (SD)	52.5±					
Sex male/female, (%)	13 (%59)/9 (41)					
Duration of diabetes, years (SD)	14.6±6.8					
HbA <sup>1c</sup> , % (SD)	9.6±1.7	8.4±1.4	0.001			
FPG, mg/dl (SD)	217.1±75.5	180.3±50.4	0.006			
Creatinin, mg/dl (SD)	0.76±0.10	$0.80 \pm 0.11$	0.088			
eGFR, mL/minper 1.73 m <sup>2</sup> (SD)	102.4±16.2	97.3±20.5	0.185			
Total cholesterol, mg/dL (SD)	211.9±60.5	202.2±58.3	0.067			
LDL-cholesterol, mg/dL (SD)	127.3±44.1	115.3±39.9	0.071			
HDL-cholesterol, mg/dL (SD)	41.6±10.9	45.9±11.7	0.724			
Triglyceride, mg/dL (SD)	208.9±140.9	206.1±145.8	0.820			
Weight, kg (SD)	82.8±13.1	79.0±12.4	0.000			
SBP, mmHg (SD)	137.2±8.6	127.6±5.0	0.000			
DBP, mmHg (SD)	86.3±7.7	79.6±6.0	0.000			
Urinary tract infection (%)	1 (%3.5)	2 (%7.1)	0.778			
Genital infection (%)	1 (%3.5)	2 (%7.1)	0.778			

TABLE 2. Clinical and demographic data in patients receiving empagliflozin therapy in Group 2

Baseline treatment: Metformin (2000 mg/day) plus glyclazide (60 mg/day); SD: Standard deviation; FPG: Fasting plasma glucose; eGFR: Estimated glomerular filtration rate [using the Modification of Diet in Renal Disease (MDRD) equation]; SBP: Systolic blood pressure; DBP: Diastolic blood pressure.

TABLE 3. Comparison of pre and post added empagliflozin therapy differences in parameters between Group 1 and Group 2

Compared parameters	Change from baseline treatment		р
	Group 1	Group 2	
Δ HbA1c, %	-1.54±2.14	-1.18±1.5	0.935
$\Delta$ FPG, mg/dl	-39.0±94.1	-36.7±81.1	0.739
Δ Creatinine, mg/dl	$0.01 \pm 0.10$	0.03±011	0.067
$\Delta$ eGFR, mL/min per 1.73 m <sup>2</sup>	-2.4±14.5	-5.1±17.6	0.068
$\Delta$ Total cholesterol, mg/dL	-23.1±38.5	-9.6±19.9	0.313
$\Delta$ LDL-cholesterol, mg/dL	-7.6±36.0	-12.0±21.2	0.299
$\Delta$ HDL-cholesterol, mg/dL	0.5±7.6	4.2±7.9	0.267
$\Delta$ Triglyceride, mg/dL	-58.2±181.2	-2.7±47.4	0.224
Δ Weight, kg	-2.6±1.2	-3.8±2,0	0.021
$\Delta$ SBP, mmHg	-6.8±5.1	-9.6±7.5	0.032
$\Delta$ DBP, mmHg	-4.6±4.0	-6.7±4.6	0.005

FPG: Fasting plasma glucose; HbA1c: Glycosylated haemoglobin; eGFR: Estimated glomerular filtration rate [using the Modification of Diet in Renal Disease (MDRD) equation]; SBP: Systolic blood pressure; DBP: Diastolic blood pressure.

#### Safety and Adverse Events

Mean creatinine and eGFR decreased in both Group 1 (p=0.428 and p=0.433, respectively) and Group 2 (p=0.088 and p=0.185, respectively) (Tables 1, 2) after empagliflozin treatment. There was not a significant difference in creatinine and eGFR decrease when the two groups were compared (p=0.067 and p=0.068, respectively). Although urogenital tract infections seem to be numerically increased in both groups, there was no statistically significant difference in incidence between the pre- and post-empagliflozin period (p>0.05) (Table 3).

# DISCUSSION

The addition of both doses of empagliflozin as a third treatment agent to patients with poorly controlled T2DM receiving sulfonylureas plus metformin resulted in a significant HbAlc decline and no adverse effects on lipid parameters over 12 weeks. Our analysis revealed no significant difference between patients treated with two doses of empagliflozin.

In the study by Ferrannini et al. [10], a dose-dependent decrement in Hba1c was observed after 12 weeks of

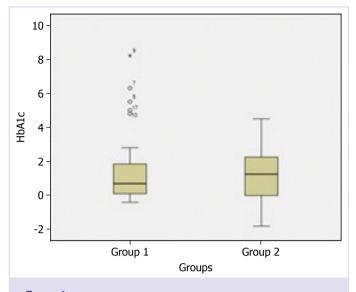
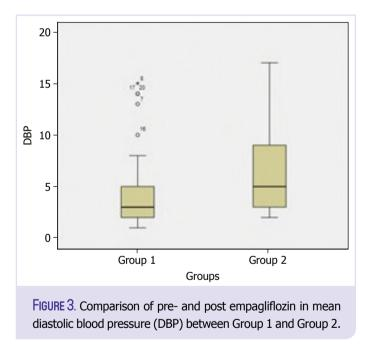
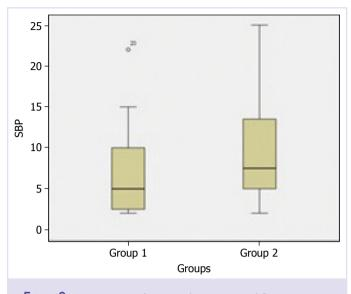
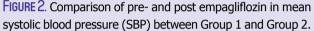


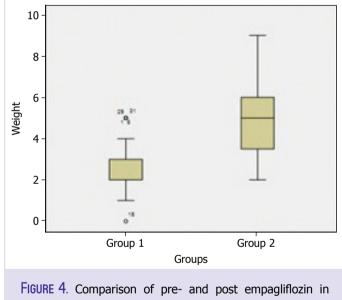
FIGURE 1. Comparison of pre- and post empagliflozin in mean HbA1c between Group 1 and Group 2.



treatment duration with empagliflozin. Patients receiving 10 mg Empagliflozin showed a 0.5%, while the group on 25 mg empagliflozin showed a 0.6% of decrease. In our study, we found a statistically significant decrease in HbA1c levels in both dose groups compared to which was achieved by ongoing treatment of metformin plus gliclazide. Unexpectedly, HbA1c reduction was lower in the group that used 25 mg empagliflozin compared to the group of empagliflozin-10 mg. This might be attributed to the slightly higher level of baseline HbA1c in the







mean weight loss between Group 1 and Group 2.

empagliflozin-10 mg group than that of the group using 25 mg of empagliflozin.

Several trials have addressed the potential role of empagliflozin on lipid metabolism and most ended up with a negative effect [11–13]. Briand et al. [14] reported that empagliflozin moderately increased LDL cholesterol levels, ketone production and energy metabolism from carbohydrate to lipid use. Despite the existing evidence, in the present study, no significant change was documented in lipid profiles between the pre and post addition of the empagliflozin to the groups. A possible explanation could be the neutralization of the negative effect on the lipid profile via the positive effect in terms of Hba1c decrease which then, improved lipid metabolism given that the HbA1c decrease in our study is much more than the reported in many previous studies in the literature [10, 15].

Weight loss is an additional treatment target for most patients with T2DM and may increase adherence to treatment [16]. The potential loss of calories through urinary glucose excretion and the resulting decrease in body weight is a prominent characteristic of SGLT2 inhibitors [15]. Unexpectedly, Rosenstock et al., in their study comparing 10 and 25 mg of empagliflozin, stated that 10 mg of empagliflozin was more likely than the 25 mg of the drug to achieve weight loss [15]. It turns out that, in our study, although a significant loss in body weight was reached with both doses, high-dose empagliflozin seems to be a reasonable option, particularly for Type 2 DM patients in whom there appears to be a goal of more weight loss.

In our study, a statistically significant decrease in systolic and diastolic blood pressure at both doses is an indicator that empagliflozin acts as an antihypertensive agent with osmotic diuresis potential. The impact of SGLT2 inhibitors on the renin-angiotensin-aldosterone system is another possible way to take into account [15].

From the point of side effects, in the meta-analysis by Dai et al., the authors reported a significant increase in urogenital tract infections in patients with T2DM [17]. In our study, the number of the urinary tract and genital infections increased with the addition of both 10 mg and 25 mg of empaglifozin to the baseline treatment, but it was not found to be statistically significant.

The short follow-up duration of 12 weeks and a small sample size are among the potential limitations of this study. Selection bias might be another limitation of the study given the retrospective nature. Lastly, although no agent-dose change had been made in the antihypertensive drugs utilized by the patients, the usage of different agents is regarded as a limitation.

## Conclusion

In this study investigating the two doses of empagliflozin added to metformin plus gliclazide therapy in patients with T2DM, we documented a dose-independent improvement on glycaemic control, the neutral effect on lipid metabolism and statistically insignificant side effect development. Empagliflozin was revealed to be a promising therapy concerning efficacy and tolerability in a daily practice population of T2DM.

**Ethics Committee Approval:** The ethics committee of Kartal Dr. Lutfi Kirdar Training and Research Hospital (date: 27.03.2019, number: 2019/514/150/24) approved the study protocol and the trial was directed in accordance with the Declaration of Helsinki.

**Conflict of Interest:** No conflict of interest was declared by the authors.

**Financial Disclosure:** The authors declared that this study has received no financial support.

Authorship Contributions: Concept – SO, MC, AV, BA; Design – SO, MC, AV, BA; Supervision – SO, MC, AV, BA; Fundings – SO, MC, AV, BA; Materials – SO, AV, BA; Data collection and/or processing – SO, AV, BA; Analysis and/or interpretation – SO, MC, BA; Literature review – SO, MC, AV, BA; Writing – SO, MC; Critical review – SO, MC, AV, BA.

# REFERENCES

- Kahn SE, Haffner SM, Heise MA, Herman WH, Holman RR, Jones NP, et al; ADOPT Study Group. Glycemic durability of rosiglitazone, metformin, or glyburide monotherapy. N Engl J Med 2006;355:2427– 43. [CrossRef]
- Inzucchi SE, Bergenstal RM, Buse JB, Diamant M, Ferrannini E, Nauck M, et al. Management of hyperglycaemia in type 2 diabetes: a patient-centered approach. Position statement of the American Diabetes Association (ADA) and the European Association for the Study of Diabetes (EASD). Diabetologia 2012;55:1577–96. [CrossRef]
- Morgan CL, Jenkins-Jones S, Evans M, Barnett AH, Poole CD, Currie CJ. Weight change in people with type 2 diabetes: secular trends and the impact of alternative antihyperglycaemic drugs. Diabetes Obes Metab 2012;14:424–32. [CrossRef]
- Gallo LA, Wright EM, Vallon V. Probing SGLT2 as a therapeutic target for diabetes: basic physiology and consequences. Diab Vasc Dis Res 2015;12:78–89. [CrossRef]
- Häring HU, Merker L, Seewaldt-Becker E, Weimer M, Meinicke T, Woerle HJ, et al; EMPA-REG METSU Trial Investigators. Empagliflozin as add-on to metformin plus sulfonylurea in patients with type 2 diabetes: a 24-week, randomized, double-blind, placebo-controlled trial. Diabetes Care 2013;36:3396–404. [CrossRef]
- Kovacs CS, Seshiah V, Merker L, Christiansen AV, Roux F, Salsali A, et al; EMPA-REG EXTEND<sup>™</sup> PIO investigators. Empagliflozin as Add-on Therapy to Pioglitazone With or Without Metformin in Patients With Type 2 Diabetes Mellitus. Clin Ther 2015;37:1773–88.e1. [CrossRef]
- Wilding JP, Woo V, Rohwedder K, Sugg J, Parikh S; Dapagliflozin 006 Study Group. Dapagliflozin in patients with type 2 diabetes receiving high doses of insulin: efficacy and safety over 2 years. Diabetes Obes Metab 2014;16:124–36. [CrossRef]
- Inzucchi SE, Bergenstal RM, Buse JB, Diamant M, Ferrannini E, Nauck M, et al. Management of hyperglycemia in type 2 diabetes, 2015: a patient-centered approach: update to a position statement of the American Diabetes Association and the European Association for the Study of Diabetes. Diabetes Care 2015;38:140–9. [CrossRef]
- 9. Grempler R, Thomas L, Eckhardt M, Himmelsbach F, Sauer A, Sharp

DE, et al. Empagliflozin, a novel selective sodium glucose cotransporter-2 (SGLT-2) inhibitor: characterisation and comparison with other SGLT-2 inhibitors. Diabetes Obes Metab 2012;14:83–90. [CrossRef]

- Ferrannini E, Seman L, Seewaldt-Becker E, Hantel S, Pinnetti S, Woerle HJ. A Phase IIb, randomized, placebo-controlled study of the SGLT2 inhibitor empagliflozin in patients with type 2 diabetes. Diabetes Obes Metab 2013;15:721–8. [CrossRef]
- 11. Kohler S, Salsali A, Hantel S, Kaspers S, Woerle HJ, Kim G, et al. Safety and Tolerability of Empagliflozin in Patients with Type 2 Diabetes. Clin Ther 2016;38:1299–313. [CrossRef]
- 12. Halimi S, Vergès B. Adverse effects and safety of SGLT-2 inhibitors. Diabetes Metab 2014;40:S28–34. [CrossRef]
- 13. Lund SS, Sattar N, Salsali A, Crowe S, Broedl UC, Ginsberg HN. Potential relevance of changes in haematocrit to changes in lipid parameters with empagliflozin in patients with type 2 diabetes. Diabetologie und Stoffwechsel 2016;11:135. [CrossRef]
- 14. Briand F, Mayoux E, Brousseau E, Burr N, Urbain I, Costard C, et al.

Empagliflozin, via Switching Metabolism Toward Lipid Utilization, Moderately Increases LDL Cholesterol Levels Through Reduced LDL Catabolism. Diabetes 2016;65:2032–8. [CrossRef]

- Rosenstock J, Seman LJ, Jelaska A, Hantel S, Pinnetti S, Hach T, et al. Efficacy and safety of empagliflozin, a sodium glucose cotransporter 2 (SGLT2) inhibitor, as add-on to metformin in type 2 diabetes with mild hyperglycaemia. Diabetes Obes Metab 2013;15:1154–60. [CrossRef]
- 16. Roden M, Weng J, Eilbracht J, Delafont B, Kim G, Woerle HJ, et al; EMPA-REG MONO trial investigators. Empagliflozin monotherapy with sitagliptin as an active comparator in patients with type 2 diabetes: a randomised, double-blind, placebo-controlled, phase 3 trial. Lancet Diabetes Endocrinol 2013;1:208–19. [CrossRef]
- Dai X, Luo ZC, Zhai L, Zhao WP, Huang F. Adverse Drug Events Associated with Low-Dose (10 mg) Versus High-Dose (25 mg) Empagliflozin in Patients Treated for Type 2 Diabetes Mellitus: A Systematic Review and Meta-Analysis of Randomized Controlled Trials. Diabetes Ther 2018;9:753–70. [CrossRef]