A COMPREHENSIVE REVIEW: THE ROLE OF VITAMINS IN HUMAN DIET I. VITAMIN A-NUTRITION

F. MANAN*

SUMMARY: From this review, it is very clear that vitamin A ingested as a provitamin (carotenoid) from vegetable food or as retinol palmitate from animal sources, can play a vital role in human nutriture. It is important for cell growth and cell differentiation, its deficiency leads to metaplasia of the respiratory, gastrointestinal and genitourinary tracts. An appreciable quantity of this vitamin in the diet is essential. It was observed that vitamin A in dehydrated foods is readily destroyed in the presence of oxygen, moisture, sunlight, mineral matter and temperature which lead to deficiency of vitamin A in the diet of most of the Asian populations. Therefore, an appropriate amount of vitamin A must be fortified to the staple diet according to the RDA level in order to avoid various serious complications in man, particularly among preschool children and pregnant women. Key Words: Vitamin A, metabolism, physiological functions.

INTRODUCTION

Vitamins have been defined as a group of naturally occurring organic substances present in small quantities in foodstuffs. These nutrients are essentials for the normal metabolism and well being of animals and man (1). A lack of vitamins in the diet causes deficiency diseases. Many of these deficiency diseases such as xerophthalmia, scurvy, beri-beri and pellagra are the most common all over the world particularly in the developing countries. The dietary vitamins requirement are necessary to prevent deficiency disorders (2).

The stability of vitamin A is effected by oxygen, moisture content, temperature, sunlight, mineral matter and solvents (3). The diet most of the developing countries are deficient in vitamin A, therefore, the addition of an essential nutrient (i.e., vitamin A) to consumable foodstuffs is vital important. In fact, it may be the most suitable way to prevent certain nutritional problems associated with vitamin A deficiency, particularly in vulnerable populations where the problems are most commonly observed. This simple and impressive way of preventing a nutritional disease is still successfully practiced today in many developed countries. In the developed countries like UK (4), fortification of margarine with vitamin A has been carried out for many years and is practiced in some other developed countries as well. Fortification of vitamin A can be used to provide security against the occurrence of nutritional problems in areas where dietary vitamin A intake is inadequate. The increasing use of highly refined foods, and foods prepared from highly purified ingredients, may contribute to dietary vitamin A inadequacies in certain populations.

Since, vitamin A fortification is very important but the successful fortification programme needs knowledge of the nutritional status of a particular area and food habit of that particularly population. This paper will review and update the current state of scientific knowledge of vitamin A concerning the historical perspective, overview, biochemistry, metabolism, fortification, method of determination, degradative reaction, stability, and physiological functions.

HISTORICAL PERSPECTIVE

The first recognition of the existence of vitamin A was made in the papyrus Ebers, an ancient Egyptian pharmaceutical medical treatise written about 1500

^{*} From Department of Human Nutrition, Faculty of Nutritional Sciences, NWFP Agricultural University, Peshawar, Pakistan

B.C. (5). He recommended roast ox liver or the liver of a black cock as curative agents for night blindness. The first awareness of the chemical nature of vitamin A was the result investigations on the value of fats in animal nutrition. The well known work of Osborne and Mendel (6,7) and McCollum and Davis (8,9) at Yale led to the initial postulation of a 'fat-soluble-factor A' in butterfat, egg yolk and cod liver oil. After subsequent experiments, they restored the normal growth of deficient rats. Vitamin A was then shown to maintain growth as well as prevent xerophthalmia and night blindness (10,11). Moore (12) recognized early in 19th century that drying of the corneal pigment epithelium caused by severe lack of vitamin A in the diet, termed xerophthalmia, was a dietary deficiency disease. Lunin (13) found that mice were unable to survive on the diet of pure casein, fats, sucrose and water, even when the diet was supplemented with minerals. The growth rate of mice was normal when fed a diet of dried milk and water, therefore, he concluded that dried milk contained as essential nutrient 'fat soluble A'.

Steenbock (14) found a color pigment in animal and vegetable fats, called ' β -carotene' which could be converted to vitamin A in animals. He also demonstrated a compound in plants called 'provitamin A'. These compounds restored growth when added to the basal diet of the rat. Karrer *et. al.* (15,16) determined the chemical structure of β -carotene and vitamin A alcohol and found β -carotene, the precursor of vitamin A alcohol. Holms and Corbet (17) crystallized vitamin A from fish liver for the first time and Baxter and Robesen (18) were able to prepare several esters of pure crystalline vitamin A. Arens and VanDorp (19) and Isler *et. al.* (20) achieved the synthesis of vitamin A alcohol and the crystallization of the 13-cis isomer of vitamin A alcohol (21).

OVERVIEW

Nutrient survey of various countries have shown in the last few years that even in the most developed industrialized countries major portions of the populations are not obtaining their Recommended Dietary Allowances (RDA) of many nutrients (i.e., vitamin A) from the foods they are consuming. It has been reported that there are at least 190 million children living in the areas where food is deficient in vitamin A, out of which 40 million children are physiological deficient and 13 million have various degree of clinical aye signs or xerophthalmia (22). Because of vitamin A deficiency, 250.000-50.000 children become blind partially or totally around the world. Two-thirds of these children die within a few months of going blind. Vitamin A deficient children (11.4 million) are at risk around South and Southeast Asia (2). Xerophthalmia is prevalent in some developed countries and in Asia alone an estimated 500.000 are affected each year (2).

(i) Pakistan

In the region of Karachi, a study was conducted in 1987 and was found that 47% of children had low level of vitamin A in the blood serum. In another survey, conducted during 1965-66 in Pakistan, revealed that 24% of the rural and 13% of the urban population had deficient or low plasma vitamin A levels (23). According to UNICEF about 600.000 infants and children die every year from preventable diseases and an equal number are permanently handicapped.

It has also been reported that in Pakistan about 60% of the males, 71% of the non-pregnant/lactating females and 78% of pregnant women consume less than 70% of the RDA for vitamin A (24). It has also been reported that there is a serious underlying, undetermined degree of vitamin A deficiency in Pakistan (25). In Pakistan 60% of the child death under five are due to diarrhea and respiratory infections that are highly associated with vitamin A deficiency (26).

(ii) Türkiye

Report of survey conducted in 1987 and a paper presented in an international conference on Nutrition held in 1993, indicated that school children in different regions of the country showed clinical signs of vitamins deficiencies (27).

(iii) Iran

In Iran, no national programme or efforts in this regards have been made. It is clear from the existed published data that vitamin A deficiency is not a major public health problem (27).

(iv) Thailand

A survey conducted by Dhanamitta *et. al.* (28) found that the prevalence of sub-clinical vitamin A deficiency in various parts of Thailand. Bloem *et. al.* (29) reported that 13% of the school children in Northeast areas of Thailand had serum vitamin A level less than 0.35 μ mol/L. In the same Udomkesmalee *et. al.* (30) reported 27% of the children had serum vitamin A level

Journal of Islamic Academy of Sciences 7:4, 221-236, 1994

less than 0.87 μ mol/L may at risk for vitamin A deficiency. An another survey conducted in 1990 by the Ministry of Public Health, Government of Thailand (31) on the prevalence of vitamin A. It indicated that 20% of preschool children in certain Northern and Northeastern areas are at risk of vitamin A deficiency.

(v) India, Africa, Nepal and Indonesia

During the past years, various nutritionists/scientists have reported the traumatic consequences of vitamin A deficiency on child survival in India (32), Africa (33-35), Nepal (36) and Indonesia (37,38). In India, it has been estimated that vitamin A deficiency contributes to about 20% of all cases of blindness (39). The association between vitamin A deficiency and morbidity in children is clear, but may be altered by proteincaloric malnutrition, socioeconomic factors and other dietary inadequacies (40,41).

(vi) USA

A comparative analysis of the US Department of Agriculture's Nationwide Food Consumption Surveys (NFCS) of 1955, 1965 and 1977 reveals that the percentage of diets providing less than 100% of the RDA for vitamin A. The reason for this is the increased consumption of 'snacks' and 'fast food' (42). The first health and Nutrition Examination Survey in the US (43) indicated that a large group of the population examined had intakes falling considerably below RDA. About half of both black and white children had inadequate intakes of vitamin A. The same observations were made for adult men. It was also mentioned that a large proportion of school children did not consume the RDA amount of vitamin A.

(vii) France

A survey report on Vitamin Status, which was published in 1986 has shown that up to 30% of the population had borderline deficiency of vitamin A. The report also shows that in the region of Burgundy, it has been indicated that up to 86% of the adult population had only 50-80% of the French RDA for vitamin A and other nutrients (44).

(viii) Canada

The prevalence of vitamin A deficiency in Canada is very low, it may possibly be due to the addition of vitamin A to foods, particularly margarine and has contributed a better vitamin A nutrition status in Canada. In a study conducted in Canada, a sub-clinical deficiency of certain vitamins have been found (45).

(ix) Germany

A very comprehensive survey on food and nutrition situation published in the Federal Republic of Germany (46) provides evidence that quantitative nutritional deficiencies, including vitamin deficiencies, also occur in certain population groups. On the basic biochemical assessment of vitamin status, these age groups show inadequate levels of vitamin A and other vitamins particularly thiamin, riboflavin, pyridoxine and especially folic acid. In adults aged 20-50 years, the most frequent inadequacies were found for vitamin A and pyridoxine, followed by thiamin and folic acid. The report on the Food and Nutrition Status in German population (46) has shown that on the basis of the biochemical assessment of the vitamin nutrition status, the inadequate intake of vitamin A was quite common in the third trimester of pregnancy.

(x) Switzerland

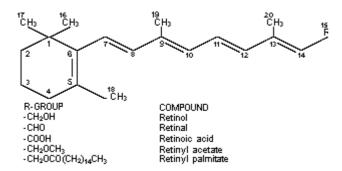
A survey on food and nutrition in Swiss population have shown that despite the adequate average supplies of most of the vitamins, the intake of vitamin A, may still represent a problem in some population or age groups. It also report that even in some adults, inadequate levels of vitamin A can be found. In a study on the Food and Nutrition situation in the Swiss population (47), it was reported that in a sample of pregnant women about 78% had inadequate of vitamin A intake.

(xi) Australia, Italy, Sweden and UK

The population group that might particularly be affected is that of elderly people, since in this population a number of factors may contribute to the reduction of intake and utilization of dietary nutrients. Studies on the community-based people in Australia (48), Italy (49), Sweden (50) and UK (51) have shown the inadequate intake of vitamin A in some of the studied populations.

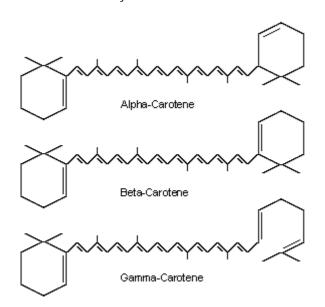
BIOLOGICAL AND CHEMICAL DATA

Vitamin A alcohol (retinol) is an unsaturated monohydric alcohol with the empirical formula $C_{20}H_{30}O$ (molecular weight=286.48). The structure of vitamin A alcohol (Figure 1) consists of cyclohexane ring linked to a polyunsaturated chain which terminates in an alcoholic group. The five conjugated double bonds (52) in Figure 1: Nomenclature of vitamin A compounds.



the configuration of retinol are an easy points of attack for oxygen. Vitamin A can exist in different isomeric forms with different biological activities (53). Vitamin A compounds are numbered according to an Official System adopted by the International Union of Pure and Applied Chemistry (54). Other biological active retinoid compounds are vitamin A aldehyde (retinal), retinyl acid (retinoic acid) and naturally occurring retinyl esters. Vitamin A₂ (3,4-dehydroretinol) has the same structure as retinol, with an additional double bond in the b-ionone ring. The provitamin naturally occurring in plants include α , β and T-carotene (Figure 2). The biological activity of the carotenoids varies considerably and these containing at least one unsubstantiated conjugated trimethyl cyclohexane ring (B-ionone) are the most active. Oxygenated carotenoid pigments are less active.

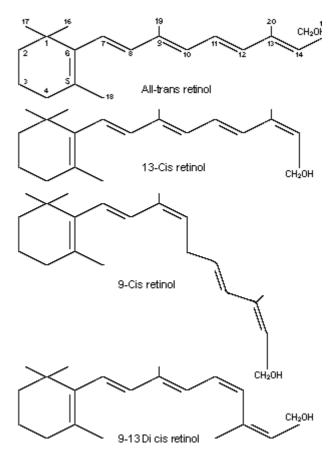
Figure 2: Common carotenoid compounds exhibiting provitamin A activity.



The four double bonds present in the side chain of retinol may give rise to cis-trans isomerism, with 16th isomers theoretically possible (55). Pauling (56) found that substitutes other than hydrogen (e.g., methyl group) in the 1,4 position of a double bond result in steric hindrance in the cis-isomer and tend to favor the isomerization of retinol to the all-trans retinol configuration. Four non-hindered isomers (Figure 3), all-trans retinol, 13-cis, 9-cis and 9,13-dicis are believed to be formed in food products. The 11-cis isomer of retinol, important in vision, in considered a 'hindered' isomer due to spatial crowding between the C-10 and hydrogen and C-20 methyl group in the molecule (57). Improvements in the analytical techniques, Deny et. al. (58) have identified thirteen of the sixteen possible isomers of retinal, including two tri-cis isomers.

Some physical properties of vitamin A compounds are shown in Table 1. The chemistry and synthesis of vitamin and the provitamin A has been delt within sev-

Figure 3: Structural formulae of the non-hindered geometric isomers of vitamin A alcohol.



Journal of Islamic Academy of Sciences 7:4, 221-236, 1994

Compound	Molecular Formula	Molecular Weight	Melting Point °C	Absorbance in Maximum (Wavelength)	E ^{1%} 1cm
Vitamin A Alcohol	C ₂₀ H ₃₀ O	286.4	62-64	325	1832
Vitamin A Acetate	C ₂₂ H ₃₂ O	328.5	57-58	328	1550
Vitamin A Palmitate	C ₃₆ H ₆₀ O ₂	468.8	28-29	328	975
Vitamin A Aldehyde	C ₂₀ H ₂₈ O	284.4	61-62	381	1530
Vitamin A Acid	C ₂₀ H ₂₈ O ₂	300.5	179-180	350	1510

Table 1: Physical properties of all-trans vitamin A compounds*.

*Obtained from Kirk, R.E. and Othmer, D.F. (1984).In: Kirk Othmer Encylopaedia of Chemical Technology, 3rd Ed, Vol. 24, John Wiley and Sons, New York, USA.

eral review (59,60). Manan (61) and Manan *et. al.* (3) found that retinol is unstable in the presence of oxygen and is converted to 13-cis with the use of a copper catalyst in dehydrated food system. In the absence of oxygen, retinol is stable to alkali, but is unstable to acidic environments, resulting in dehydration and formation of rearrangement products. Retinyl esters are more stable to oxidation as compared to retinol. Ultraviolet light causes isomerization and degradation of retinoid compounds. Under more intense light, dimerization of retinyl esters (62) take place.

The effect of chemical changes on the biological activity of vitamin A (Table 2) result in a severe decrease in biological activity (63). The problems asso-

Table 2: Effect of various chemical changes on the biological activity of vitamin A*.

Process	Product	Biological Activity
Oxidation	Aldehyde	91-100
Oxidation	Epoxide	0
Cis-Isomerism	Cis-Isomers	15-75
Dchydrogenation	Vitamin A ₂	30
Demethylation	Norvitamin A	3
Ether formation	Phenyl or methyl ethers	10-100
less of oxygen	Axerophthene	10
Ketone formation	C ₂₁ -ketone	10
Dehydration	Anhydrovitamin A	0.4
Additon of CH ₂	Homovitamin A	1.5
Condensation	Kitol	0
Hydrnogenation	Dihydrovitamin A	0

*= Approximate activity of all-trans retinyl acetate = 100 Obtained from Ames (71)

Journal of Islamic Academy of Sciences 7:4, 221-236, 1994

ciated with the vitamin A activity if cis-isomers are present are summarized (Table 3) by Ames (57). The natural preformed vitamin A occurs only in animal food products mainly liver, eggs, butter and milk. The principal source of provitamin A carotenoids (α , β and Tcarotenes and cryptoxanthine) are plant food products (green, yellow vegetables and fruits). Palm oil concentrate has been used in the past to prevent vitamin A deficiency in man. The vitamin A₂ (3,4-dehydroretinol) has vitamin A activity and is present in fresh water fish oil and fish liver. Table 4 showed vitamin A active compounds in foods.

The Recommended Dietary Allowances (RDA) for vitamin A, representing the average requirements for almost every healthy person, are age and sex related. The exact requirement for small, premature infants is unknown. Vitamin A supplements are available as the retinyl esters. Retinyl acetate or palmitate is more properly referred as it is more stable as compared to vitamin A alcohol in presence of oxygen. The RDA for vitamin A for Pakistani population is shown in Table 5 (64).

Table 3: Bio-potencies of vitamin A acetate isomers*	۰.
--	----

Isomers	Biopotency (RE/g)	% Relative activities
all-trans	872.000	100
13-cis	657.000	75
9-cis	529.000	21
9, 13 di-cis	206.000	24
11-cis	175.000	24
11, 13 di-cis	129.000	15

*Obtained from Ames (57)

Food	All-t-retinol (ug)	13-c-retinol (ug)	B-Carotene (ug)
Diary products			
Milk	36	2	12
Cream, double	431	32	238
Cheese, cheddar	300	56	126
Margarine			
Polyunsaturated	774	3	143
Margarine			
Hard	631	44	322
Meat and meat products			
Chicken breast	35	32	0
(Raw, flesh only)			
Kidney lamb, raw	92	14	0
Liver sausage	2500	620	0
Liver påte, coarse	5640	1260	260
Liver påte, fine	6200	2500	0
Fish and fish products			
Herring, raw	33	14	0
(flesh only)			
			-

Table 4: Moan of vitamin A active compound in foods por 100g edible matter.

*Obtained from Sebrell, W.H. and Harris, R.S. (1967). The Vitamins, Chemistry and Physics, Pathology, Methods, Vol. 1, 2nd ed., Acad. Press. London.

37

28

METABOLISM

Mackerel, raw (flesh only) Trout, raw

(flesh only)

There are various factors that effect the absorption of vitamin A i.e., type and amount of fat in the diet, interfering substances in diet such as nitrites, amount of zinc, protein, vitamin E and drugs (65). Other factors include respiratory, renal and intestinal disease of man.

Vitamin A esters, after hydrolysis in small intestine (lumen) are converted into retinol. It is again esterified after passes through the mucosal cell wall and is stored in the liver as retinyl esters. β-Carotene is converted into retinyl esters after absorption, other carotenoids are only partially absorbed. Such absorption is effected by the presence of bile salt and lipases. It may be due to that vitamin A is a fat soluble vitamin, bile salt and lipases also effecting the absorption of fat. The absorption of retinoic acid is different than the absorption of retinyl esters. It is bound to serum albumin. The retinyl esters enters the circulation via lymphatic system rather than portal system.

Vitamin A as fat soluble vitamin, is carried to the liver with lipids as lipoproteins and chylomicrons in the lymph. Retinol leaves the liver in the form of retinol binding protein (RBP) and RBP complexes with serum pre-albumin. It is then circulated in the blood and may be removed from circulation by the kidney. Sufficient amount of zinc and dietary protein are essential for proper mobilization of retinal. Figure 4 shows the pathway by which dietary vitamin A reaches target cells of an organ (66).

0

0

10

11

Table 5: Recommended daily allowances of vitamin A of Pakistani population.

Age group (Months and years)	Vitamin A (ug)
Less than 6 months	-
6 months to 2 years	300
3 years	350
4 years	400
5 to 7 years	450
8 to 9 years	500
10 to 12 years	575
13 to 15 years	725
16 to 19 years	750
Reference man/woman with moderate	750
activtiy (Average 25 years)	
Pregnancy	750
Lactation	1200

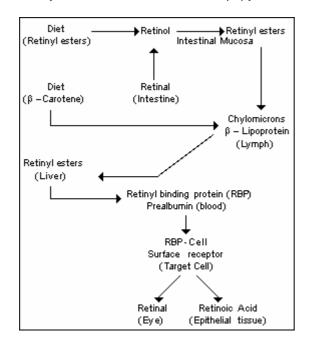
Data obtained from the food Composition Table for Pakistan (64)

The liver and kidney have the enzyme system to convert retinol to retinoic acid. The liver might store about 90% of the vitamin A and small amount are in lungs, kidney and fat depots.

UNITS AND ACTIVITY

Now-a-days, the activity of vitamin A is expressed as the equivalent weight of retinol or retinol equivalent (RE). One RE is equal to 1 μ g retinol, 12 μ g provitamin A carotenoids or 6 μ g β -carotene. The vitamin A activity in foods is also expressed as International Units (I.U). One I.U is equivalent to 0.3 μ g retinol, 0.344 μ g retinyl acetate, 0.550 μ g retinyl palmitate or 0.6 μ g β carotene. These equivalents were derived from studies using rats and are assume to be the same for human.

Figure 4: Absorption pathway of dietary vitamin A in the body. [Obtained from Krause and Manan (66).]



FORTIFICATION

In tropical and sub-tropical countries, vitamin A deficiency and xerophthalmia are the most widespread nutritional health problems and result in blindness in man. One of the remedies is the fortification of staple foods with vitamin A. In developing countries including Pakistan, tea can be used as the vehicle for enrichment because this drink is consumed universally by all age groups (67). It has been generally observed that in Pakistan, more than 80% young children are given one to two cups of tea each day. Thus, it appears that tea comes dose to being an ideal vehicle for conveying vitamin A to millions of Pakistani of all ages who diet is seriously deficient in vitamin A. Tea fortunately, contains many natural antioxidants such as catechol, epicatechol and gallic acid which aid the stability of added vitamin A.

In the Philippines, (68) the staple used is monosodium glutamate followed by Indonesia (69) and rice and table sugar in Guatemala (70). The best example is the addition of vitamin A esters to margarine, which was used as a staple at the start of World War II. In UK, margarine must contain be law 804 μ g/100g to give a nutritive value similar to that of butter (4).

MATERIALS AND METHODS

The methods of assay for vitamin A activity in pharmaceutical products and foods can be divided into major classes (i) biological methods (ii) physicochemical methods.

(i) Biological Methods

The principle of biological methods for determination of vitamin A is based on its biological activity (71). Biological assays are especially useful when evaluating the effect of diet composition and the variation within animal species with regard to vitamin utilization (72). Three biological methods are still in use, based on the reversal of deficiency symptoms in vitamin A depleted animals, the measurement of vitamin A tissue level in vivo or miscellaneous responses to vitamin A administration such as inducing hyper-vitaminosis A or the in vitro opsin assay. Any example of an assay based on the reversal of deficiency symptoms is the rat growth curative bioassay. Experimental animals are fed a vitamin A deficient diet until growth ceases. Graded levels of a vitamin A reference standard and the test compound are then fed and growth response is recorded. Growth response is plotted versus the logarithm of the dose and the slope of the lines for different test compounds are compared to determine bio-potency of the test material. Measurement of the tissues levels in vivo usually involves determination of the concentration of vitamin A in the liver, which is the principal organ.

In biological assays, vitamin A acetate is considered the parent compound and other compounds are evaluated for biopotency relative to the response elicited by retinyl acetate. The effect of chemical changes on the biological activity of vitamin A result in a severe decrease in biological activity (73). The problems associated with vitamin A activity of cis-isomers are summarized in Table 3 by Ames (57). The 13-cis retinyl acetate has a relative bio-potency of 75% of the all-trans;

introduction of a cis-double bond at the β - or 11-position decreases the potency to 24% or less.

(ii) Physicochemical Methods

Biological assay in foods is an expensive, imprecise, time consuming and impractical (74). Determination of vitamin A by physicochemical procedures is more rapid and precise. Colorimetric (75,76,77), spectrophotometric (75,78-80) and fluorimetric procedures (81-87) are the usual methods for determining vitamin A in foods and pharmaceutical products. The most common analytical procedures for vitamin A analysis have been reviewed by Hubbard *et. al.* (88), Hashmi (89), Parrish (80), Knobloch and Cerna-Heyrovska (90) and Manan (61). Other methods includes thin layer chromatography (TLC) (61,80,91), column chromatography (75,92-94), gas liquid chromatography (GLC) (95,96), nuclear magnetic resonance (NMR) (97,98), mass spectrometry (99-101), infrared spectroscopy (102) and electrochemical methods (103).

High performance liquid chromatography (HPLC) assay for vitamin A determination in foods and pharmaceutical products is very widely used by researches/scientists (104-150).

DEGRADATIVE REACTION

The main problem associated with work on vitamin A compounds arises from the inherent instability during the manufacture, storage and preparation of foodstuffs, vitamins are exposed to a wide range of physical and chemical factors as shown in Figure 5. Isomerization of vitamin A compounds occurs in the presence of heat, light, oxygen, acid, iodine and copper (151-153). Isomerization of retinoid compounds is most often caused by exposure to light with or without the addition of any catalyst.

Retinol is known to be unstable because of the conjugated double bond system in its structure (12, 52) and undergoes oxidation in unsaturated fatty acids (154). The oxidation of retinol may involve a free redical mechanism resulting in peroxy compounds (155). The free redical chain reaction of retinol involving oxygen uptake may have similarities with the oxidation of conjugated polyunsaturated fatty compounds (156). Direct oxidation of retinol might take place by attack upon the terminal alcoholic group, leading to the production of retinal (157) and upon the conjugated double bonds.

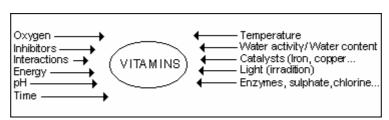
Any failure in handling in the laboratory results in a low overall quantitative recovery and the appearance of cis-isomers. The procedures which involve the concentration of solution by unnecessarily excessive heating, the use of unprotected columns or thin layer plates or even leaving a solution on the laboratory bench in the presence of air and light may result in the degradation of vitamin A. It is impossible in practice and often in the cause of convenience, to avoid all the dangers all the time, but recognition of the danger and an adherence to certain general precautions serve to minimize the risk of erroneous results. Factors which effect the stability of vitamin A are; light (158-160), solvents (161-162), oxygen (163-167), temperature (168-175), moisture (176-179), food composition (180), mineral content (181), acids (182) and enzymes (183,184).

STABILITY

Few literature reports are available on the stability of vitamin A in foods. The stability of vitamin A in foods is difficult to predict since it may be affected by moisture content, water activity, storage conditions, pH and product composition (3,61,185). Vitamin A is used in a number of forms for fortification or pharmaceutical use (186). Dry products includes powders, granules, microsphere and beadlets processed by methods involving absorption, granulation, spray congealing, chemical complexation and encapsulation in gelatin. Lipid forms are usually dissolved in a vegetable oil or specificity prepared emulsions. Both dry and liquid products made to be water or oil-dispersible.

The compilation of the available vitamin A stability data for many food products may be found in several excellent review (53,187-189). Manan (61) reported the stability of retinol in dehydrated food systems (Table 6)

Figure 5: Factors influencing the stability of vitamins in foods.



t ^{1/2}				
a _w	30 °C	40 °C	50 °C	
0.11	346	226	169	
0.23	277	181	129	
0.32	215	159	101	
0.42	120	69	49	
0.52	105	65	35	

38

21

13

9

30

11

9

6

Table 6: Half life (t^{1/2}) of all-trans vitamin A alcohol as a function of temperature and water activity *.

t^{1/2} half life hr

0.57

0.66

0.69

0.75

* Obtained from Manan (61)

86

37

28

17

and found that half of the retinol is destroyed in 346, 226 and 169 hr when stored at 30, 40 and 50°C, respectively at water activity (a_w) 0.11. These values dropped to 17,9 and 6 hr when stored at a_w 0.75 under the same temperature studied. Similarly, mineral contents such as iron, copper, zinc and calcium added to food system (Table 7) had a significant effect on the stability of retinol.

Table 7: Half life (t^{1/2}) of all-trans vitamin A alcohol as a function of temperature. Water activity and mineral fortification*.

	t ^{1/2}		
a _w /mineral	30 °C	40 °C	50 °C
0.11/Control	346	226	169
0.11/FeSO ₄ .7H ₂ O	55	44	29
0.11/CuSO ₄ (anhydrous)	41	36	24
0.11/ZnO	200	169	96
0.11/CaCO ₃	137	86	61
0.42/Control	120	69	49
0.42/FeSO ₄ .7H ₂ O	44	37	23
0.42/CuSO ₄ .(anhydrous)	30	25	18
0.42/ZnO	92	65	38
0.42/CaCO ₃	84	54	35

t^{1/2} half life hr

* Obtained from Manan (61)

The degradation of vitamin A in fortified foods was reported by Liu and Parrish (190). They found little decrease in bio-potency of vitamin A in fortified flour after storage at elevated temperatures. Egberg *et. al.* MANAN

(136) reported 11.4% to 34.8% of the total vitamin A in the food products analyzed as the 13-cis isomer. Thompson *et. al.* (191) have separated the 13-cis isomer from all-trans in fortified milk products. Formation of 13-cis, 9-cis and 9,13-dicis isomers in pharmaceutical preparation has been confirmed by several studies (192). Vitamin A is readily destroyed by sunlight and irradiation (3). The losses of retinol can be reduced by storage at very low temperature, exclusion of air or complexation of the retinol with starch, sugars and albumin.

PHYSIOLOGICAL FUNCTIONS

The physiological functions of vitamin A is divided into five major classes; (i) overall growth, (ii) vision, (iii) bone growth, (iv) epithelial growth and (v) reproduction (193).

Vitamin A deficiency causes abnormalities in tissue and bone growth. In animals, the first sign of vitamin A deficiency is cessation of growth. The vision is particularly sensitive to vitamin A deficiency which causes night blindness. Diminished reproductive capacity in both male and female is one of the earliest symptom of vitamin A deficiency. Vitamin A deficiency produces changes in epithelial growth and differentiation by an increase in aqueous keratinising cells and a decrease in mucous secreting cells in the animal body.

High dose of vitamin A may be toxic and hypercalcaemia (194-198) has been reported. Hypervitaminosis may results in cartilage destruction, bone lesions, hemorrhages in the spleen, bladder and pectoral muscles and congenital malformation (199-203). In 16th century it was recognized that eating polar bear liver (3,900-5,400 RE/g) is toxic and causes irritability, headaches, vomiting and drowsiness (193). The adverse effect of high dose of vitamin A are usually related with total serum vitamin A levels that exceed 1500 μ g/g tissue and liver storage of retinol or its esters at levels which exceed 3000 μ g/g tissue, a value that is some ten times the normal concentration (204).

The adverse report of high dose of vitamin A has been reported by Korner and Vollm (205) and Bauernfeind (206). They found between 500 and 600 reported cases of vitamin A adverse effects. The usual signs are peeling and redness of the skin, disturbed hair growth, loss of appetite and sickness (207). Cases of liver injury have been reported in adults (208). The amount of 9000 μ g RE (130.000 I.U) daily in adults as no toxic effect on health (206) and even in adults up to about 15,000 μ g RE (50.000 I.U) would appear to be safe (205). It has also been reported that in early pregnancy, vitamin A dosage should not exceed 2400-3000 μ g RE (8,000-10,000 I.U) daily (209, 210).

Various researchers (211-213) have demonstrated the relationship of vitamin A with cancer. They reported that the manifestation of tumors of viral, chemically or physiologically induced cancer of the bladder or lungs, transplant or spontaneous origin can be delayed to some extent by the treatment of vitamin A. Hartmann (214) observed that unlike most transplanted tumors, the growth of a transplanted chondrosarcoma in rats was also inhibited. A number of published literature regarding the relationship of vitamin A with cancer are available (215-237).

CONCLUSION

Vitamin A alcohol (retinol) is mainly stored in the liver. If the amount of beta-carotene (as the precursor of retinol) in the diet is high, the deficiency of retinol will be very rarely present. This essential nutrient must be present in adequate amount for normal health and nutrition. From the above discussion, it is clear that high dose of vitamin A is also very toxic and led to cutaneous and mucosal changes, hair loss, headache, confusion, nausea, vomiting and osteomalacia (238,239). High dose of retinol is more toxic as compared to retinoids. The later is pharmacologically more active. It is therefore concluded that an appropriate dose of this vitamin is essential for normal growth and other body functions.

REFERENCES

1. Marks J : The vitamins: Their role in Medical Practice. MTP Press, Lancaster, 1988.

2. Winichagoon P, Kachondham Y, Attig GA, and Tontisirin K : Integrating Food and Nutrition into Development (Thailand's Experiences and Future Visions). Publ The Inst Nutr Mahidol Univ Salaya Phuthamonthon, Thailand, 1992.

3. Manan F, Guevara LV and Ryley J : The stability of all-trans retinol and reactivity towards transition metals. Food Chem, 49:43, 1991.

4. HM Stationary Office : Margarine Regulation. Statutory Instrument No 1867 as amended. London, 1967.

5. Aykroyd WR : An early response to night-blindness in India and its relation to diet deficiency. Drug Stand, 49:149, 1944.

6. Osborne TB and Mendel LB : The relation of growth to the chemical constituents of the diet. J Biol chem, 15:311, 1913.

7. Osborne TB and Mendel LB : Further observations on the influence of mineral fats on growth. J Biol Chem, 20:379, 1914.

8. McCollum EV and Davis M : Observation on the isolation of a substance from butter-fat which exerts a stimulating effect on growth. J Biol Chem, 19:245, 1914.

9. McCollum EV and Davis M : The essential factors in the diet during growth. J Biol Chem, 25:311, 1915.

10. McCollum EV and Simmonds N : A biological analysis of pellagra-producing diets. II. The minimum requirements of two unidentified dietary factors for maintenance as contrasted with growth. J Biol Chem, 32:181,1917.

11. Frederica LS and Holm E : Experimental contribution to the study of the relation between night blindness and malnutrition: Influence of deficiency of fat soluble A vitamin in the diet on the visual purple in the eyes of rats. Am J Physiol, 73:63, 1925.

12.Moore T : 'Vitamin A' 1st Ed, Elsevier Publ Co, Amsterdam, The Netherland, 1957.

13. Lunin N : Uber die Bedeutung der anorganischen Salze for die Ernhrung des Thieres Z. Physiol Chem, 5:31, 1981.

14. Steenbock H : White corn vs. yellow corn and a probable relation between fat soluble vitamins and yellow plant pigments. Science, 50:352, 1919.

15. Karrer P, Morp R and Schopp K : Zur kenntis des vitamin A aus flschiranen II. Helv Chim acta, 14:1431, 1931.

16. Karrer P, Helfenstein A, Wehrll B and Welfstein A : Pflanzenfarbstoffe, XXV. Uber die konstitutim des tycopins and carotins. Helv Chim Acta, 13:1084, 1930.

17. Holms HN and Corbert RE : The isolation of crystalline vitamin A. J Am Chem Soc, 59:2042, 1937.

18. Baxter CD and Robeson JD : Crystalline aliphatic esters of vitamin A. J Am Chem Soc, 64:2407, 1942.

19. Arens JF and VanDorp DA : Synthesis of some compounds processing vitamin A activity. Nature, 157:190, 1946.

20. Isler O, Huber W, Ranco A and Kofler M : Synthesis des vitamin A. Helv Chim Acta, 30:1911, 1947.

21. Robeson CD and Baxter JG : Neo-vitamin A. J Am Chem Soc, 69:136, 1947.

22. FAO / WHO : International conference on nutrition : Nutrition and Development-a global assessment, Rome, 1992.

23. Khan A : National Health Survey. Federal Bureau of Statistics, Statistics Division, Govt of Pakistan, 1982-83.

24. Khan A : Micro-Nutrition Survey of Pakistan. Nutrition cell, Planning and Development Division, Govt of Pakistan, 1976-77.

25. Susan JE : Vitamin A deficiency and xerophthalmia. Assignment Children UNICEF, 1987.

26. Franken S : Measles and xerophthalmia in East Africa. Tropical Geog Med, 26:30, 1974.

27. FAO : Food, Nutrition and Agriculture : Population education and nutrition. FAO Regional Office for the Neareast (RNEA), Cairo, Egypt, 1994.

28. Dhanamitta S, Viriyapanich T and Kachonpadunkitti Y : Vitamin A deficiency in Thailand. In : Proceedings of Fifth Asian congress of Nutrition, Osaka, Japan. Ed by K Yasumoto, Y

Itokawa, H Koichi, Y Sanno, Center for Academic Publications, Tokyo, 1988.

29. Bloem MW, Wedel M and Egger RJ : The prevalence study of vitamin A deficiency and xerophthalmia in Northeastern Thailand. Am J Epidemol, 129:1095, 1989.

30. Udomkesmalee E, Dhanamitta S and Yhoung-Aree : Biochemical evidence suggestive of sub-optimal zinc and vitamin A status in school children in Northeast Thailand. Am J Clin Nutr, 52:564, 1990.

31. Division of Nutrition. Report on the prevalence of inadequate vitamin A nutriture in preschool children of North and Northeast Thailand. Ministry of Public Health and Institute of Nutrition at Mahidol University, Thailand, 1991.

32. Ramathullah L, Underwood BA and Thulasiraj RD : Reduced mortality among children in Southern India receiving a small weekly dose of vitamin A. New England J Med, 323:929, 1990.

33. Barclay AJG, Foster A and Sommer A : Vitamin A supplements and mortality related to measles: A randomized controlled trial. British Med J, 294:294, 1987.

34. Hussey GD and Klein M : A randomized controlled trial of vitamin A in children with severe measles. New England J Med, 323:160, 1990.

35. Coutsoudis A, Broughton M and Coovadia HM : Vitamin A supplementation reduces measles morbidity in young African children: A randomized, placebo-controlled, double-blind trial. Am J Clin Nutr, 54:890, 1991.

36. West KP, Pokhrel RP and Katz J : Efficiency of vitamin A in reducing preschool child mortality in Nepal. Lancet, 338:67, 1991.

37. Sommer A, Katz J and Tarworjo I : Increased risk of respiratory disease and diarrhea in children with preexisting mild vitamin A deficiency. Am J Clin Nutr, 40:1090, 1984.

38. Sommer A, Tarworjo I and Djunaedi E : Impact of vitamin A supplementation on childhood mortality. A randomized controlled community trial. Lancet, 1:1169, 1986.

39. Knox KL, Hall RC, Rousseau JE, Cope FO and Baton HD : Association of liver and plasma vitamin A in the vitamin A depleting rat. Fed Proc, 40:838, 1981.

40. Mata LJ : Nutrition and Infection. PAC Bull, 11:18, 1971.

41. Reddy V : Vitamin A deficiency and blindness in Indian children. Indian J Med Res, 68:26, 1978.

42. USDA : Nationwide Food Consumption Survey 1977-78, Washington, 1980.

43. US, Department of Health. Education and Welfare : First Health and Nutrition Examination Survey. United States, (Preliminary findings) DHEW Publ No (HRN) 74, 1219, 1971-72.

44. Guilland JC, Boggio V, Moreau D and Klepping J : Evaluation de l'apport alimentaire vitaminique en Bourgogne (France), Ann Nutr and Metabl, 30:21, 1986.

45. Mongeau G : Carences et subcarences en vitamines et mineraux au Canada. Cab Nutr Diet, 3:145, 1983.

46. Earnahrungsbericht. Deutsche Gesllschaft fur Ernahrung

EV, Frankfurt, 1984.

47. Zweiter SE, H Aebi, et. al. : Hans Huber, Bern, 1984.

48. Flint DM, Wahlquist ML, Prinsley DM, Parish A, Fazio V, Peters K and Richards B : The nutritional assessment of community and institutionalized elderly in Australia. Food Nutr Notes and Res, 36:173, 1979.

49. Fidanza F, Simonentti MJ, Cucchia LM, Balucca GG and Losito G : Nutritional status of the elderly int. J Vit Nutr Res, 54:75, 1984.

50. Steen B, Isaksson B and Swanborg A : Intake of energy and nutrients and meal habits in 70-year-old males and females in Gothenburg Sweeden. A population study. Acta Med Scand Suppl, 611:39, 1977.

51. Nutrition and Health in Old Age. The cross-sectional analysis of the findings of a survey made in 1972-73 of elderly people. Department of Health and Social Security. Reports on Health and Social Subjects No 16, HMSO, London, 1979.

52. Lundberg WO : Autoxidation and antioxidants. Vol I. and II. John Wiley and Sons Inc, London, 1961.

53. Bauernfeind B and Cort WM : Nutrification of foods with added vitamin A. Crit Rev Food Technol, 4:337, 1974.

54. International Union of Pure and Applied Chemistry : Commission on the nomenclature of biological chemistry. J Am Chem Soc, 82:5581, 1980.

55. Stancher B and Zonta F : High performance liquid chromatography of the unsaponifiable from samples of marine and freshwater fish fractionation and identification of retinol (vitamin A1) and dehydroretinol (vitamin A2) isomers. J Chromatogr, 287:353, 1984.

56. Pauling L : Recent work on the configuration and electronic structure of molecules; with some application to natural products. Fortschr Chem Organ Naturstoffe, 3:227, 1938.

57. Ames SR : Methods for evaluating vitamin A isomers. J Assoc Off Anal Chem, 49:1071, 1966.

58. Denny M, Chun M and Liu RS : 9-cis, 11-cis retinal from direct irradiation of all-trans retinal. New geometric isomers of vitamin A and carotenoids Photochem Photobiol, 33:267, 1981.

59. Sebrell WH and Harris RS : The Vitamins, Chemistry and Physics, Pathology, Methods, Vol I, 2nd Ed, Acad Press, London, 1967.

60. Sporn MB and Roberts A : The Retinoids Vol 1 and 2, Acad Press, London, 1984.

61. Manan F : Degradation and isomerization of retinol as a function of water activity in a model food system. Ph D Thesis, University of Leeds, UK, 1991.

62. Mousseron-Cadet M : Photochemical transformation of vitamin A Methods in Enzymol, 18C:891, 1971.

63. Roels OA and Maladevan S : Vitamin A In: 'The Vitamins'. Ed by P Gyorgy and WM Pearson), Vol 6, Acad Press, New York, 1967.

64. Hussain T : Food Composition Table for Pakistan. Govtt of Pakistan. Ministry of Planning and Development, Planning and Development Division, 1990.

65. De Ritter E : Vitamins in pharmaceutical formulations. J Pharmaceut Sci, 71:1073-1095, 1982.

66. Krause MV and Mahan LK : Food, Nutrition and Diet Therapy. 7th Ed, WB Saunders Comp. Philadelphia, London, 1984.

67. Richardson DP : Food Fortification. Proceedings of the Nutrition Soc, 49:39, 1990.

68. Solon FS, Suskind R, Thanangkul O, Leitzmann C, Goodman DS and Olson RE : Fortification of monosodium glutamate with vitamin A: The Philippine experience. Food Technol, 39:71, 1985.

69. Muhidal, Permeish D and Idjradinata YR : Vitamin A fortified monosodium glutamate and health, growth and survival of children: A controlled field trial. Am J Clin Nutr, 48:1271, 1988.

70. Bender AE : Food Processing and Nutrition, Academy Press, London, 1978.

71. Ames SR : Bioassay of vitamin A compounds. Fed Proc, 24:917, 1965.

72. Ullrey DE : Biological availability of fat soluble vitamins: vitamin A and carotene. J Animal Sci, 35:648, 1972.

73. Kung HC, Caden EL and King CG : Vitamins and enzyme in milk: Effect of gamma radiation on activity. J Agric Food Chem, 1:142, 1953.

74. Freed M : Method of Vitamin Assay. Interscience Publ, New York, 1966.

75. AOAC : Official Methods of Analysis. 13th Ed, Association of Official Analytical Chemists, Washington, DC, 1980.

76. Parrish DB : Vitamin A mixed feeds, premixes and foods development of a method. J Assoc Off Anal Chem, 57:897, 1974.

77. Parrish DB : Vitamin A mixed feeds, premixes and foods, collaborative study. J Assoc Off Anal Chem, 57:903, 1974.

78. US Pharmacopoeia : The United State Pharmacopoeia. Mack Publ Easton, Pennsylvania, 1970.

79. Budowski P and Bondi A : Determination of vitamin A by conversion to anhydrovitamin A. Analyst, 82:751, 1957.

80. Parirsh DB : Determination of vitamin A in foods, a review. Crit Rev Food Sci Nutr, 9:375, 1977.

81. Sobotka H, Kahn S and Loewenstein E : The fluorescence of vitamin A. J Am Chem Soc, 65:1959, 1943.

82. Kahan J : The fluorescence properties of vitamin A and their changes during photodecomposition. Acta Chem Scand, 21:2515, 1967.

83. Kahan J : The fluorescence properties of vitamin A. Methods in Enzymol, 8C:574, 1971.

84. Thomson AJ : Fluorescence spectra of some retinyl polyenes. J Chem Phys, 51:4106, 1969.

85. Thompson JN, Erdody P, Maxwell WB and Murrar TK : Fluorimetric determination of vitamin A in dairy products. J Dairy Sci, 55:1077, 1972.

86. Thompson JN and Maders R : Automated fluorimetric determination of vitamin A in milk. J Assoc Off Anal Chem, 61:1370, 1978.

87. Erdman JW, Hou S and LaChance PA : Fluorimetric determination of vitamin A in foods J Food Sci, 38:447, 1973. 88. Hubbard R, Brown PK and Bownds D : Methodology of vitamin A and visual pigments. Methods in Enzymol, 18C:615, 1971.

89. Hashmi M : Vitamin A. In: Assay of vitamins in Pharmaceutical Preparations. John Wiley and Sons, London, 1973.

90. Knobloch E and Cerna-Heyrovska J : Determination of group A vitamins and provitamins. In: Fodder Biofactors: Their Methods of Determination. Elsevier Sci Publ Co, p 37, Amsterdam, 1979.

91. Parizkova H and Blattna J : Preparative thin layer chromatography of the oxidation products of retinyl acetate. J Chromatogr Sci, 191:301, 1980.

92. Strong JW : Combined assays for vitamin A, D (ergocalciferol) and E multi vitamin preparation with separation by reserved phase partition chromatography. J Pharmaceut Sci, 65:968, 1976.

93. Barnholdt B : Separation of neovitamin A from all-trans vitamin A by chromatography on aluminum. Nature, 178:401, 1956.

94. Holsova M and Blattna J : Gel chromatographic separation of retinol, retinyl esters and other fat soluble vitamins. J Chromatogr, 123:225, 1976.

95. Sheppard AJ, Prosser AR and Hubbard WD : Gas chromatography of the fat soluble vitamins: A review. J Am Oil Chem Soc, 49:619, 1972.

96. Vecchi M, Vesely J and Goesterhelt : Application of high pressure liquid chromatography and gas chromatography to problems in vitamin A analysis. J Chromatogr, 83:447, 1973.

97. Tsukida K, Ito M and Ikeda F : Application of a shift reagent in nuclear magnetic resonance spectroscopy III. A simple identification and simultaneous determination on geometrical isomers of vitamin A. Intern. J Vit Nutr, 42:91, 1972.

98. Hanafusa Y, Toda M, Inove Y and Chujo R : The temperature dependence of carbon-13 chemical shifts of retinal isomer and their related compounds. Bull Chim Soc, 53:239, Japan, 1980.

99. Lin RL, Waller GR, Mitchell ED, Yong KS and Nelson EC : Mass spectra of retinol and related compounds. Anal Biochem, 35:435, 1970.

100. Elliot WH and Waller GR : Lipid soluble vitamin I; Vitamin A. In: Biochemical Application of Mass Spectrometry, Ed by GR Waller, John Wiley and Sons Inc, New York, 1972.

101. Reid R, Nelson EC, Mitchell ED, McGregor ML, Walker GR and John KV : Mass spectral analysis of sleven analogs of vitamin A. Lipids, 8:558, 1973.

102. Brown PS, Blum WP and Stern MH : Isomers of vitamin A in fish liver oils. Nature, 184:1377, 1959.

103. Atuma SS, Lundstrum K and Indquist J : The electrochemical determination of vitamin A. Part II. Further volumetric determination of vitamin A and initial work on the determination of vitamin D in the presence of vitamin A. Analyst, 100:827, London, 1975.

104. Bui-Nguyen MH and Blanc B : Measurement of total vitamin A in milk and cheese by means of high pressure liquid chromatography. Experientia, 36:374, 1980.

105. Ball GFM : Fat soluble vitamin assays in food analysis. A comprehensive review. Elsevier Appl Sci, London and New York, 1988.

106. Ross AC : Separation of long-chain fatty acid esters of retinol by high performance liquid chromatography. Anal Biochem, 115:324, 1981.

107. Alvarez RA, Bridges CDB and Fung SL : High pressure liquid chromatography of fatty acid esters of retinol isomers: Analysis of retinyl esters stored in the eye. Invest Opthal Vis Sci, 20:304, 1981.

108. Steuerle H : Trennung and bestimmung der cis-trans isomeren von vitamin A esters durch hochleistungsflussing-keitschromatographie. J Chromatogr, 206:319, 1981.

109. Taylor RF and Ikawa M : Gas chromatography, gas chromatography-mass spectrometry and high pressure liquid chromatography of carotenoids and retinoids. Method in Enzymol, 67:233, 1980.

110. McCormick AM, Napoli JL and Deluca HF : High pressure liquid chromatography of vitamin A metabolites and analogs. Methods in Enzymol, 67:220, 1980.

111. McClean SW, Ruddel ME, Gross EG, DeGlovanna JL and Peck GL : Liquid chromatographic assay for retinol (vitamin A) and retinol analogs in therapeutic trails. Clin Chem, 28:693, 1982.

112. Kurokawa T and Deluca LM : Separation of retinol, retinoic acid, mannose, dolichyl mannosyl phosphate mannosyl retinyl phosphate, dolichyl phosphate and retinyl phosphate by high pressure liquid chromatography. Anal Biochem, 119:428, 1982.

113. Sayder LR and Kirkland JJ : Introduction to modern high performance liquid chromatography. John Wiley and Sons Inc, New York, 1979.

114. Paanaker JE and Greonendijk GWT : Separation of geometric isomers of retinyl ester, retinal and retinol, pertaining to the visual cycle, by high performance liquid chromatography. J Chromatogr, 168:125, 1979.

115. Greonendijk GWT, Jansen PAA, Bonting SL and Daemen FJM : Analysis of geometrically isomeric vitamin A compounds. Methods in Enzymol, 67:203, 1980.

116. Tsukida K, Kohama A, Masayoshi I, Kawamotov M and Takahashi K : The analysis of cis-trans isomeric retinols by high speed liquid chromatography. J Nutr Sci Vit, 23:263, 1977.

117. Pilkiewicz FG, Pettel MJ, Yudd AP and Nakanishi K : Preparative liquid chromatography applied to difficult separations. Tetrahedron Lett, 24:2083, 1977.

118. Maede A, Shichida Y and Yoshizawa T : Formation of 7cis retinol by direct irradiation of all-trans retinol. J Biochem 83:661, 1978.

119. Bridges CDB : Vitamin A and the role of the pigment epithelium during bleeching and regeneration of rhodopsin in the frog eye. Exp Eye Res, 22:435, 1976.

120. Tsukida K, Kodama A and Ito M : Simultaneous determination of cis-trans isomeric retinals by high performance liquid chromatography. J Chromatogr, 134:331, 1977. 121. Williams RC, Schmit JA and Henry RA : Quantitative analysis of the fat soluble vitamins by high speed liquid chromatography. J Chromatogr Sci, 10:494, 1972.

122. Barnet SA and Frick LW : Simultaneous determination of vitamin A acetate, vitamin D and vitamin E acetate in multivitamin mineral tablets by high performance liquid chromatography with coupled column. Anal Chem, 51:641, 1979.

123. Burns OT and McKay C : Comparison of reverse phase and adsorption modes of high performance liquid chromatography for the assay of fat soluble vitamin in multi-vitamin tablets. J Chromatogr 200:300, 1980.

124. Santero MIRM, Majalhaes JF and Hackman ERM : Simultaneous determination of vitamin A and D in dosage forms by high pressure liquid chromatography. J Assoc Off Anal Chem, 65:619, 1982.

125. Cohen H and LaPointe M : Method for the extraction and cleanup of animal feed for the determination of liposoluble vitamin D, A and E by high pressure liquid chromatography. J Agric Food Chem, 26:1210, 1978.

126. Soderhelm P and Andersson B : Simultaneous determination of vitamin A and E in feeds and foods by reversed phase high pressure liquid chromatography. J Sci Food Agric, 29:697, 1978.

127. Barnett SA, Frick LW and Baine HM : Simultaneous determination of vitamin A, D2 or D3, E and K1 in infant formulas and dairy products by reverse phase liquid chromatography. Anal Chem, 52:610, 1980.

128. Elton-Bott RR and Stacey CI : High performance liquid chromatographic separation of the fat soluble vitamins in cod liver oil and feeds. Anal Chem Acta, 127:213, 1981.

129. Landen WO : Application of gel permeation chromatography and nonaueeous reverse phase chromatography to high performance liquid chromatographic determination of retinyl palmitate and alpha-tocopherol acetate in infant formulas. J Assoc Off Anal Chem, 65:810, 1982.

130. Bieri JG, Tolliver TJ and Catignant GL : Simultaneous determination of alpha-tocopherol and retinol in plasma or red cells by high pressure liquid chromatography. Am J Clin Nutr, 32:2143, 1979.

131. DeLeecher AP, Deevere VORC, Deuyter MCM and Claeys AE : Simultaneous determination of retinol and alpha-tocopherol in human serum by high performance liquid chromatography. J Chromatogr, 162:408, 1979.

132. Tamegai T, Ohmae M and Kauabe K : Determination of vitamin A in pharmaceutical preparation by high speed liquid chromatography. Yakugaku Zasshi, 96:669, 1976.

133. Head MK and Gibbs E : Determination of vitamin A in food compositor by high speed liquid chromatography. J Food Sci, 42:385, 1977.

134. Bridges CDB, Fong SL and Alvarez RA : Separation by programmed gradient high pressure liquid chromatography of vitamin A isomers, their esters, aldehyde, oxides and vitamin A2 presence of retinyl ester in dark adapted goldfish pigment epithelium.

Vision Res, 20:335, 1980.

135. Lawn KW and Steinberg MP : Some aspects of the use of high performance liquid chromatography for the determination of vitamin A in animal feeding stuffs. J Sci Food Agric, 34:1039, 1983.

136. Egberg DC, Heroff JC and Potter RH : Determination of all-trans and 13-cis vitamin A in food products by high pressure liquid chromatography. J Agric Food Chem, 25:1127, 1977.

137. Dennison D and Kirk JR : Quantitative analysis of vitamin A in cereal products by high speed liquid chromatography. J Food Sci, 42:1376, 1977.

138. Thompson JN and Maxwell WB : Reverse phase high pressure liquid chromatography of vitamin A in margarine, infant formula and fortified milk. J Assoc Off Anal Chem, 60:786, 1977.

139. Iquchi M, Tomomatsu T and Doquchi M : Quantitative analysis of vitamin A in margarine by high performance liquid chromatography. Ann Rep Tokyo Metr Res Lab PH, 30:173, 1979.

140. Bohman O, Engdahi KA and Johnson H : High performance liquid chromatography of vitamin A; a quantitative determination. J Chem Ed, 59:251, 1982.

141. Kamal BS and Bueno M : Determination of vitamin A and beta-carotene in pizza by high speed liquid chromatography. Lebensm Wiss u-Technol, 13:134, 1980.

142. Ranfft K and Ruckeman H : Methods for determination of vitamins by means of high performance liquid chromatography II. Determination of vitamin A, Z Lebensm Unters-Forsch, 166:13, 1978.

143. Stancher B and Zonta F : Comparison between straight and reversed phases in the high performance liquid chromatography fractionation of retinol isomers. J Chromatogr, 234:244, 1982.

144. Stancher B and Zonta F : High performance liquid chromatographic determination of carotene and vitamin A and its geometric isomers in foods; application to cheese analysis. J Chromatogr, 238:217, 1982.

145. Mulry MC : Retinyl palmitate isomerization. Analysis and quantitation in fortified foods and model systems. PhD Dissertation University of Florida, Gainesville, FL, 1983.

146. Bluestein PM and Labuza TP : In; Nutritional Evaluation of Food Processing. Ed by Karmas and RS Harris. AVI, New York, 1987.

147. Murphy PA, Engelhardt R and Smith SE : Isomerization of retinyl palmitate in fortified skim milk under retail fluorescence lighting. J Agric Food Chem, 36:592, 1988.

148. Mulry MC, Kirk JR and Schmidt RH : Quantitation of retinyl palmitate isomers using high performance liquid chromatography. Abstracts of the 2nd Chemical Congress of the North America Continent. Las Vegas, Nevada, 1980.

149. Landen WO : Application of gel permeation chromatography and consequence reverse phase chromatography to high pressure liquid chromatographic determination of retinyl palmitate in fortified breakfast cereals. J Assoc Off Anal Chem, 63:131,1980.

150. Manan F, Guevara LV and Ryley J : The effect of assay

method on the kinetic interpretation of the degradation of retinol. J Micronutrient Anal, 7:349-355, 1990.

151. Zechmeister L : Cis-trans isomeric carotenoids. Vitamin A and Arylpolyenes. Springer Verlay. Wien, Germany, 1962.

152. Schwieter U and Isler O : Vitamin A carotene; chemistry, in: 'The vitamins' Ed by Sebrel and RS Harris WH. Acad Press, New York, 1967.

153. Labuza TP : Kinetics of lipid oxidation in foods. CRC Crit Rev Food Technol, 2:355, 1971.

154. Holman RT : Spectrophotometric studies of the oxidation of vitamin A acetate. Arch Biochem, 26:85, 1950.

155. Finkel'shtein EI, Doiotov SM and Kozlov EI : The mechanism of the oxidation of retinyl polyenes by molecular oxygen; the possible role of reversibility in the reaction R + O2 = RO2. Zn Org Khim, 14:525, 1978.

156. Swern D : Primary products of olefinic autoxidation. In; Autoxidation and Autoxidants, Vol 1, Ed by Lundberg, WO. John Wiley and Sons Inc, London, 1981.

157. Ball S, Goodwin TW and Morton RA : Studies on vitamin A The preparation of retinene-vitamin A aldehyde. Biochem J, 42:516, 1948.

158. Landers GM and Olson JA : Absence of isomerization of retinyl palmitate, retinol and retinal in chlorinated and non-chlorinated solvents under gold light. J Assoc Off Anal Chem, 69:50, 1988.

159. DeMan JM : Light induced destruction of vitamin A in milk. J Dairy Sci, 64:2031, 1981.

160. Tsukida K, Ito M and Ikeda F : Vitamin A degradation products encountered on vitamin A analysis.1. The structure of retro-vitamin A, anhydrovitamin A and isoanhydrovitamin A Intern. J Vit Nutr Res, 41:159, 1971.

161. Mulry MC, Schmidt RH and Kirk JR : Isomerization of retinyl palmitate in conventional liquid extraction solvents. J Assoc Off Anal Chem, 66:746, 1983.

162. Tsukida K, Kodama A and Ito M : A rapid and convenient acquisition of the pure 11-cis retinol specimen by preparative high performance liquid chromatography. J Nutr Sci Vit, 24:593, 1978.

163. DeRitter E and Purcell AE : Carotenoid analytical methods, In; Carotenoids as colorants and vitamin A precursors. Ed by JC Bauernfeind. Acad Press, p 815, New York, 1981.

164. Simpson KI : Relative value of carotenoids as precursors of vitamin A Proc Nutr Soc, 48:7, 1983.

165. Wedzicha BL and Lamikanra O : Sulphate-mediated destruction of beta-carotene; The partial characterization of reaction products. Food Chem, 10:275, 1983.

166. Goldman M, Horev B and Sugay I : Decolorization of beta-carotene in model systems simulating dehydrated foods. J Food Sci, 48:751, 1983.

167. Gagarina AB, Kasaikina OT and Emannuel AMM : Kinetics of autoxidation of polyene hydrocarbons. Doklady Acad, Mauk SSSR, 195:387, 1970.

168. Villota R, Saguy I and Larel M : An equation correlating shelf life of dehydrated vegetable products with storage condi-

tions. J Food Sci, 45:399, 1980.

169. Parrish DB, Herod L, Ponte SG, Seib PA, Isem CC and Adams KA : Recovery of vitamin A in processed food made from fortified flours. J Food Sci, 45:1438, 1980.

170. Wilkinson SA, Earis MD and Cleland AC : Kinetics of vitamin A degradation in beef liver puree on heat processing. J Food Sci, 46:32, 1981.

171. Wilkinson SA, Earis MD and Cleland AC : Effects of food composition, pH and copper on the degradation of vitamin A in beef liver puree during heat processing. J Food Sci, 47:844, 1982.

172. Parrish DB and Patterson K : Effect of grinding and storage for one month on retention of vitamin A in premixes and mineral supplements. J Assoc Off Anal Chem, 66:1306, 1983.

173. Lambert WE, Wells HJ, deRuyter MGM and deLeencheer AP : Vitamin A: Retinol, carotenoids and related compounds. In; Modern Chromatogr. Analysis of the vitamins. Ed by AP deLeecheer, WE Lambert and MGM deRuyter. Marcel Dekker Inc, New York, p 1, 1985.

174. Woollard DC and Fairweather JP : The storage stability of vitamin A in fortified UHT milk. J Micronutrient Anal, 1:13, 1985.

175. Sweeney JP and Marsh AC : Effect of processing on provitamin A in vegetables. J Am Diet Assoc, 59:238, 1971.

176. Kirk JR : Influence of water activity on stability of vitamins in dehydrated foods. In: Water activity. Influence on food quality. Ed by LB Rockland, G Stewart. Acad Press, London, 1981.

177. Premavalli KS and Arya SS : Stability of watermelon carotenoid extract in isolated model systems. J Food Technol, 20:359, 1985.

178. Arya SS, Natesan V and Vijayaraghavan PK : Stability of carotenoids in freeze dried papaya. J Food Technol, 18:177, 1983.

179. Ryley J : The effect of water activity on the stability of vitamins. Water and Food Quality. Ed by TM Hardman. Elsevier Applied Science, London and New York, 1989.

180. Woollard DC and Indyk H : The HPLC analysis of vitamin A isomers in dairy products and their significance in bio-potency estimation. J Micronutrient Anal, 2:125, 1986.

181. Fisher D, Lichti FW and Lucy JA : Environmental effects on the autoxidation of retinol. Biochem J, 130:259, 1972.

182. DeRitter E : Stability characteristics of vitamins in processed foods. F. Hoffmann-LaPorche and Co Ltd, Basle, Switzerland, 1977.

183. Chou HE and Breene WM : Oxidative decoloration of beta-carotene in low moisture model system. J Food Sci, 37:66, 1972.

184. Garden HW : Lipids Enzymes; Lipases, lipoxygenases and hydroperoxidases. In: Autoxidation in Food and Biological Systems. Ed by M Simic and M Karel, Pienum Press, USA, 1980.

185. DeRitter E : Stability characteristics of vitamins in processed foods. Food Technol, 30:48, 1976.

186. Kiaui H : The technological aspects of the addition of nutrients to foods. Proc 4th Int Congress Food Sci Technol, 1:740, 1974.

187. Paden CA, Woltnsky I, Hoskin JC, Lewis KC, Lineback

DR and McCarthy RO : Fortification of accessory food items with vitamin A. Lebensm Wiss μ -Technol, 12:183, 1979.

188. Bauernfeind JC : Carotenoids as Colourants and Vitamin A Precursors. Technology and Nutritional Applications. Acad Press, London, 1981.

189. Kiaui H and Bauernfeind JC : Carotenoids as food colors. In; Carotenoids as colorants and vitamin A precursors. Ed by JC Bauernfeind. Acad Press, New York, 1981.

190. Liu LJ and Parrish DB : Bio-potency of vitamin A in fortified flour after accelerated storage. J Agric Food Chem, 27:1134,1979.

191. Thompson JN, Hatina G and Maxwell WR : High performance liquid chromatography determination of vitamin A in margarine, milk, partially skimmed milk and skimmed milk. J Assoc Off Anal Chem, 63:894, 1980.

192. Van Antwerp J and LePore J : High performance liquid chromatographic methods for the quantitation of vitamin A palmitate in liquid multivitamin formulation. J Liq Chromatogr, 5:571, 1982.

193. Wolf GA : Vitamin A, In; Human Nutrition-A comprehensive treatise. Ed by RB Alfin-Slater and D Kritchevsky. Pienum Press, New York, p 97, 1980.

194. Baillod RA and Moorhead JF : The effects of vitamin A toxicity on calcium and lipid metabolism in chronic renal failure. Proc Eur Dial Transplant Assoc, 18:573-578, 1981.

195. Farrington K, et al : Vitamin A toxicity and hypercalcaemia in chronic renal failure. Br Med J, 282:1959-2002, 1981.

196. Katz CM and Tzagournis M : Chronic adult hypervitaminosis A with hypercalcaemia. Metabolism, 21:1171-1176, 1972.

197. Ragavan VV, et al : Vitamin A toxicity and hypercalcaemia. Am J Med Sci, 283:61-164, 1982.

198. Frame B, et al : Hypercalcaemia and skeletal effects in chronic hypervitaminosis A. Ann Intern Med, 30:44-48, 1974.

199. Arens JF and VanDorp DA : Synthesis of some compounds possessing vitamin A activity. Nature 157:190, 1946.

200. Shmunes E : Hypervitaminosis A in a patient with alopecia receiving renal dialysis. Arch Dermatol, 115:882-883, 1979.

201. Strange L, et al : Hypervitaminosis A in early human pregnancy and malformation of the central nervous system. Acta Obstet Gynecol Scand, 57:289-291, 1978.

202. Werb R : Vitamin A toxicity in hemodialysis patients. Int J Artif Organs, 178-180, 1979.

203. Jenkins MY : Effect of nutrient toxicities (excess) in animals and man; Vitamin A. In: Rechcigl, Ed by M Jr. CRC Handbook Series in Nutrition and Food. Section E; Nutritional disorders Vol 1. Effect of nutrient excesses and toxicities in animals and man. CRC Press, West Palm Beach, 73-85, 1978.

204. McLaren DS : Present knowledge of the role of vitamin A in health and disease. Trans R Soc Trop Med, 60:436, 1966.

205. Korner WF and Vollm J : New aspects of the tolerance of retinol in humans. Int J Vit Nutr Res, 45:363-372, 1975.

206. Bauernfeind JC : The safe use of vitamin A. A report of the international vitamin A consultative groups (IVACC). The nutri-

tion foundation, Washington, 1980.

207. Meunter MD : Hypervitaminosis A Editorial Ann Intern Med, 80:105-106, 1974.

208. Russel RM : Hepatic injury from chronic hypervitaminosis a resulting in portal hypertension and ascites. N Engl J Med, 291:435-440, et al, 1974.

209. Underwood B : Teratogenicity of vitamin A. In; Ed by P Walter and G Brubacher. Elevated dosages of vitamins; Benefits and Hazards, In press, 1988.

210. Underwood B : Safe use of vitamin A during reproductive years. IVACC report. The nutrition foundation, Washington, 1986.

211. Hill DL and Grubbs CJ : Retinoids as chemo preventive and anticancer agents intact animals. Anticancer Res, 2:11, 1982.

212. Moon RC and McCormik DL : Inhibition of carcinogenesis by retinoids. Cancer Res (Suppl), 43:2469s, 1983.

213. Rettura G and Wolfe ES : Inhibition of BW10232 breast cancer growth by supplemental vitamin A (Meeting abstract) Fed. Proc 1117, 1980.

214. Hartmann HR : Prevention and therapy of cancer with retinoids in animals and man. Cancer Surveys, 2:293, 1983.

215. Band PR, Deschamps M, et al : Treatment of benign breast disease with vitamin A. Prev Med, 13:549, 1984.

216. Bjelke E : Epidemiological studies of cancer of the stomach, colon and rectum with special emphasis on the role of diet. Scand J Gastroenterol, 9 (Suppl), 31:1, 1974.

217. Hinds MW, Kolonel LN, et al : Dietary vitamin A, carotenoids and retinoids, vitamin C and risk of lung cancer in Hawaii. Am J Epidemiol, 119:227, 1984.

218. Gregor A, Lee PN, et al : Comparison of dietary histories in lung cancer cases and controls with special reference to vitamin A. Nutr Cancer, 2:93, 1980.

219. Kark JD and Smith AH : Serum vitamin A and cancer incidence in Evans Country, JNCI 66:7, Georgia, 1981.

220. Kolonel IN, Hankin JH, et al : Nutrient intakes in relation to cancer incidence in Hawaii. British J Cancer, 44:332, 1981.

221. Kummet T, Moon TE, et al : Vitamin A: evidence for its preventive role in human cancer. Intern Nut Cancer, 5:96, 1983.

222. Modan B, Cuckle H, et al : A note on the role of dietary retinol and carotene in human gastro-intestinal cancer. Intern J Cancer, 28:421, 1981.

223. Menkes MS, Comstock GW, et al : Serum beta-carotene, vitamin A and E, selinum and the risk of lung cancer. New England J Med, 315:1250, 1986.

224. Nomura AMY, Stemmermann GN, et al : Serum vitamin levels and the risk of cancer of specific sites in men of Japanese ancestry in Hawaii. Cancer Res, 45:2369, 1985.

225. Peto R : The marked differences between carotenoids and retinoids : Methodological implication for biochemical epidemiology. Cancer Surveys, 2:327, 1983. 226. Peleg I, Heyden S, et al : Serum retinol and risk of subsequent cancer. Extension of the Evans County, Georgia, study. JNCI, 73:1455, 1984.

227. Munoz N and Wahrendorf J, et al : No effect of riboflavine, retinol and zinc on prevalence of pre-cancerous lesions of oesophagous; Randomized double-blind intervention study in high risk population of China. Lancet, 20:111, 1985.

228. Ryssel HB, Brummer KW, et al : Retrospective analysis of the effect of vitamin A-Siure bei Leukoplakoin. Hyperkeratosen and Plattenepithelkarzinomen: Ergebniose and Vertraglichkeit. Schweiz Med Wschr, 101:1027, 1971.

229. Salonen JT, Salonen R, et al : Risk of cancer in relation to serum concentrations of selenium and vitamins A and E: matched case-control analysis of prospective data. British Med J, 290:417, 1985.

230. Stachelin HB and Buess E : Vitamin A and cardiovascular risk factors and mortality. Lancet, 13:394, 1982.

231. Stachelin HB, Rossel F, et al : Cancer, vitamins and plasma lipids : Prospective Basel study. JNCI 73:1463, 1984.

232. Stich HF, Stich W, et al : Use of the micronucleus test to monitor the effect of vitamin A, beta-carotene and canthaanthin on the buccal mucosa of betel nut/tobacco chewers. Intern J Cancer, 34:745, 1984.

233. Wald N, Idle M, et al : Low serum vitamin A and subsequent risk of cancer. Lancet, 18:913, 1980.

234. Wald N and Borcham J : Plasma retinol, beta carotene and vitamin E levels in relation to the future risk of breast cancer. British J Cancer, 49:321, 1984.

235. Willett WC and Polk BF : Relation of serum vitamins A and E and carotenoids to the risk of cancer. New England J Med, 310:430, 1984.

236. Winn DM, Ziedler RG, et al : Diet in the etiology of oral and pharyngeal cancer among women from the Southern United States. Cancer Res, 44:1216, 1984.

237. Elias PM and Williams ML : Retinoids, cancer and the skin. Arch Dermatol, 117:160, 1981.

238. Harada T and Kitazawa T : Effects of vitamin C on tumor induction by diethylnitrosamine in the respiratory tract of hamsters exposed to cigarette smoke. Cancer Letters, 25:163, 1985.

Correspondence: F. Manan Department of Human Nutrition, Faculty of Nutritional Sciences, NWFP Agricultural University, Peshawar, PAKISTAN.